

Commodities Daily

Geopolitical risks back in focus

Energy: Although a military strike against Syria is becoming increasingly likely, Brent did not climb any further yesterday but is continuing to trade at \$111 per barrel. According to one newspaper report, US President Obama is considering a two-day intervention because the US is convinced that Syria deployed chemical weapons. Clearly, the oil price is in a kind of "comfort zone" at between \$100 and \$120 per barrel. Ever since the Arab Spring began in early 2011, Brent has been trading for 85% of the time within this range, which is fairly narrow historically speaking (Chart of the Day). In the event of a military strike the risk of the situation escalating in the Middle East would increase, however, which should see oil prices climb to the top of this trading corridor. Meanwhile, the figures indicating the positioning of speculative market players on the ICE show that investors are more nervous about the European market than about the US market in view of the growing supply risks. After all, while net long positions in WTI held by money managers fell slightly in the week to 20 August, they were increased on the ICE: as per last Tuesday, they were an additional 13 thousand contracts higher than in the week before, and thus at their highest level since the data series began in 2011. The news agency estimates of OPEC oil production in the second half of the week will show the extent to which the supply situation has already tightened in August. The figures for Libya, where the country's most important oil terminal still remains closed, will be of greatest interest, along with those for Iraq.

Precious metals: Although the gold price has as yet failed to rise lastingly above the \$1,400 per troy ounce mark again, it is nonetheless holding its own at a 2½-month high immediately below this threshold. At around €1,050 per troy ounce, the yellow precious metal is also riding at its highest level since early June in euro terms. The fact that investment demand has picked up again somewhat of late, coupled with the escalating Syrian conflict, could see the upswing continue. According to figures from the International Monetary Fund, central banks of emerging economies also purchased only small quantities of gold in July, acquiring "only" a good 30 tons on a net basis. The lion's share of this total (22.5 tons) was bought by Turkey, though this was attributable to special effects. Other countries that further topped up their gold reserves include Russia (6.3 tons) and Kazakhstan (1.1 tons). According to data from the World Gold Council, this puts Russian gold holdings at above the 1,000 ton mark for the first time. In the middle of the month, however, the WGC had downwardly revised its estimate for total net gold purchases by central banks this year to a maximum of 350 tons, central banks having exercised noticeable restraint in the first half year - as compared with last year - and purchasing just 180.8 tons in total. By contrast, the first half of 2012 saw gold purchases total 254.2 tons.

CHART OF THE DAY: Brent has been in the "comfort zone" for some time



Source: Bloomberg, Commerzbank Corporates & Markets

27 August 2013

Speculative market positioning (net); '000 contracts

(iiiii), coo coiiii		Weekly
	20-Aug	change
WTI (NYMEX)	269.322	-5.737
Brent (ICE)	203.795	13.082
Gasoline (NYMEX)	59.780	1.476
Gasoil (ICE)	65.584	7.931

Open interest (futures); '000 contracts

		Weekly
	20-Aug	change
WTI (NYMEX)	1835.367	-99.050
Brent (ICE)	1518.337	-45.329
Gasoline (NYMEX)	275.017	7.139
Gasoil (ICE)	662.909	35.765

Source: ICE, CFTC, Bloomberg

Head of Commodity Research

Eugen Weinberg +49 69 136 43417

eugen.weinberg@commerzbank.com

Analyst

Carsten Fritsch

+49 69 136 21006 carsten.fritsch@commerzbank.com

Analyst

Barbara Lambrecht

+49 69 136 22295

Analyst

Michaela Kuhl

+49 69 136 29363

michaela.kuhl@commerzbank.com

Analyst

Daniel Briesemann

+49 69 136 29158

laniel.briesemann@commerzbank.com

research.commerzbank.com Bloomberg: CBIR Base metals: Prices on the LME are getting off to a fairly weak start to the new week of trading following yesterday's bank holiday. July's figures for durable goods orders in the US fell considerably short of expectations, which weighed on sentiment. The threat of a US military strike against Syria is also casting a shadow. Nonetheless, the fundamentals currently suggest that copper will continue its recovery, for China appears to have turned its economy around this summer, which should be confirmed by the Purchasing Managers' Index (PMI) when it is published on Sunday. While LME copper stocks have dropped to a five-month low, copper stocks on the SHFE have already plunged close to an eleven-month low, which points to robust demand. The aluminium price this morning is trading at just shy of \$1,890 per ton, which is around \$60 or 3% down on the two-month high it achieved at the beginning of last week. While we expect LME prices to stabilize, the physical premiums on aluminium are likely to fall. Lower premiums of \$240-250 per ton have been paid on the LME price in Europe of late. According to research institute Harbor Intelligence, the premium in the US declined to 11 US cents per pound. In Japan, Asia's largest aluminium importer, consumers are also anticipating lower fourth-quarter premiums. That said, no consensus is yet in sight here, for producers are keen to leave the premiums unchanged at \$250 per ton.

Agriculturals: Fears that the overly warm and dry weather in the US Midwest could significantly reduce yields have been exacerbated by the latest assessment of plants by the US Department of Agriculture. The figures show that corn and soybean plants continue to lag well behind the long-term average in terms of their development. What is more, the proportions of plants rated good or excellent have been reduced by 2 percentage points to 59% in the case of corn and by 4 percentage points to just 58% in the case of soybeans. At their current development stage, soybeans are particularly prone to damage due to insufficient moisture. The fact that the European Commission's MARS forecasting unit lowered its estimate for EU corn yields by 3.5% to just below the long-term average yesterday is yet one more piece of a puzzle that makes the beginning harvest appear less rosy than it did just a few weeks ago. Accordingly, corn and oilseed prices are continuing to rise. All the same, we are still likely to see a huge increase in production on both sides of the Atlantic - in the US, corn crop is even expected to achieve a record level. Unlike in the previous days, the wheat price was also able to profit yesterday from the climbing prices of corn and soybeans, especially since demand for wheat is already high not least from China. In Chicago, wheat now costs 670 US cents per bushel again, a good 3.5% up on Friday, while its price in Paris has also risen by roughly the same degree to hit almost €192 per ton.

Prices					
Energy 1)	current	1 day	1 week	1 month	ytd
Brent Blend	110.7	-0.3%	0.7%	3.5%	0%
WTI	105.9	-0.5%	1.1%	1.4%	16%
Gasoline	1044.0	1.5%	0.9%	2.6%	9%
Gasoil	941.8	-0.1%	0.2%	3.2%	2%
Diesel	963.8	0.5%	0.0%	3.0%	2%
Jet fuel	1003.5	0.4%	-0.3%	2.2%	0%
Natural gas (\$/mmBtu)	3.51	0.8%	1.6%	-1.6%	4%
Base metals 2)					
Aluminum	1893	0.5%	-1.0%	5.7%	-9%
Copper	7360	0.5%	0.5%	7.0%	-7%
Lead	2212	0.1%	-1.3%	8.3%	-5%
Nickel	14525	0.7%	-2.3%	4.5%	-15%
Tin	21750	-0.7%	-1.0%	11.1%	-8%
Zinc	1986.5	0.6%	-0.2%	7.0%	-5%
Precious metals 3)					
Gold	1404.7	0.5%	2.3%	5.2%	-16%
Gold (€/oz)	1050.8	0.6%	2.6%	0.5%	-17%
Silver	24.3	1.0%	5.2%	21.0%	-20%
Platinum	1549.0	0.6%	1.8%	8.1%	0%
Palladium	749.0	-0.3%	0.0%	3.1%	6%
Agriculturals 1)					
Wheat (LIFFE, €/t)	191.8	3.4%	3.9%	2.1%	-23%
Wheat CBOT	666.8	3.2%	3.6%	2.9%	-14%
Corn	512.5	6.3%	4.9%	4.9%	-27%
Soybeans	1389.5	4.6%	7.7%	13.2%	-1%
Cotton	84.9	1.0%	-4.7%	-0.5%	13%
Sugar	16.61	-0.2%	0.6%	0.6%	-15%
Coffee Arabica	117.8	0.6%	-4.1%	-3.7%	-18%
Cocoa (LIFFE, £/t)	1636	0.0%	-1.3%	4.4%	14%
Currencies 3)					
EUR/USD	1.3368	-0.1%	-0.3%	0.9%	1%

Inventories	I	n١	/ei	nto	ri	es
-------------	---	----	-----	-----	----	----

Energy *	current	1 day	1 week	1 month	1 year
Crude oil	359062	-	-0.4%	-2.2%	0%
Gasoline	218401	-	-1.8%	-2.5%	8%
Distillates	129353	-	0.7%	1.3%	3%
Ethanol	16482	-	0.4%	-0.6%	-11%
Crude oil Cushing	37425	-	-2.8%	-18.8%	-17%
Natural gas	3063	-	1.9%	11.6%	-7%
Gasoil (ARA)	2186	-	7.1%	15.9%	-9%
Gasoline (ARA)	613	-	1.8%	-13.1%	-4%
Base metals **					
Aluminum LME	5428175	-0.1%	-0.3%	-1.0%	11%
Shanghai	317815	-	-4.9%	-15.9%	-13%
Copper LME	564225	-0.2%	-2.3%	-9.2%	140%
COMEX	38355	-2.5%	-22.3%	-41.4%	-24%
Shanghai	156110	-	-3.6%	-6.8%	-2%
Lead LME	187850	0.7%	-0.6%	-5.2%	-40%
Nickel LME	210060	0.1%	2.1%	5.3%	83%
Tin LME	15305	9.6%	8.9%	5.2%	32%
Zinc LME	1023575	-0.2%	-1.1%	-2.6%	6%
Shanghai	261559	-	1.3%	-4.0%	-12%
Precious metals ***					
Gold	62755	0.0%	0.2%	-0.9%	-20%
Silver	644174	0.0%	0.3%	4.2%	10%
Platinum	2205	1.6%	0.6%	1.1%	57%
Palladium	2245	1.5%	1.4%	-1.3%	17%

Source: DOE, PJK, LME, COMEX, SHFE, Bloomberg, Commerzbank Corporates & Markets

Percentage change on previous period 1) 1 month forward, 2) 3 months forward, 3) spot

Crude oil in USD per barrel, oil products and base metals in USD per ton,

Precious metals in USD per troy ounce, grains and soybeans in US cents per bushel,

Cotton, sugar and coffee Arabica in US cents per pound US inventories of crude oil, oil products and ethanol in '000 barrel,

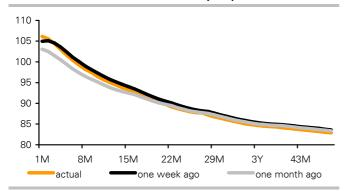
US natural gas inventories in billion cubic feet, ARA stocks in '000 tons

tons, *** ETF holdings in '000 ounces

2 27 August 2013

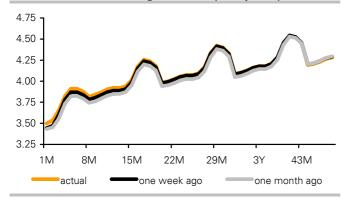
Forward curves of selected commodities

GRAPH 1: Forward curve oil market (WTI)



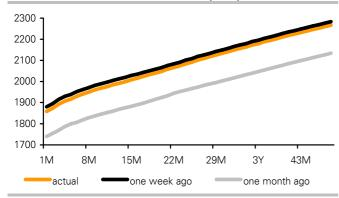
Source: NYMEX; Bloomberg, Commerzbank Corporates & Markets

GRAPH 3: Forward curve gas market (Henry Hub)



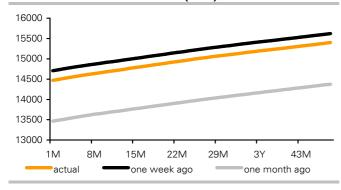
Source: NYMEX; Bloomberg, Commerzbank Corporates & Markets

GRAPH 5: Forward curve aluminium (LME)



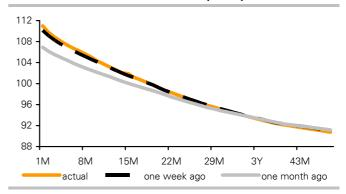
Source: LME; Bloomberg, Commerzbank Corporates & Markets

GRAPH 7: Forward curve Nickel (LME)



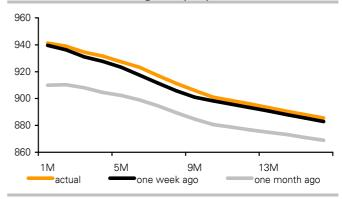
Source: LME; Bloomberg, Commerzbank Corporates & Markets

GRAPH 2: Forward curve oil market (Brent)



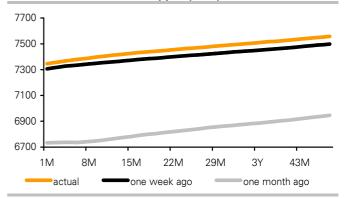
Source: ICE; Bloomberg, Commerzbank Corporates & Markets

GRAPH 4: Forward curve gasoil (ICE)



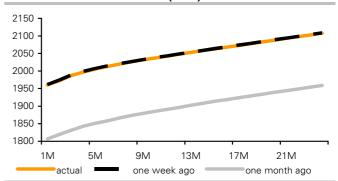
Source: ICE; Bloomberg, Commerzbank Corporates & Markets

GRAPH 6: Forward curve copper (LME)



Source: LME; Bloomberg, Commerzbank Corporates & Markets

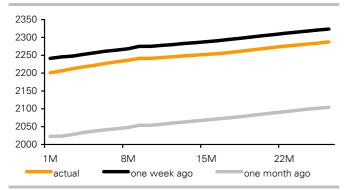
GRAPH 8: Forward curve zinc (LME)



Source: LME; Bloomberg, Commerzbank Corporates & Markets

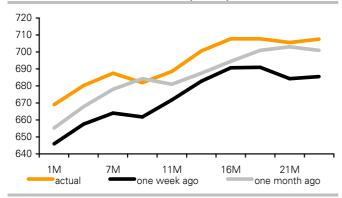
27 August 2013

GRAPH 9: Forward curve lead (LME)



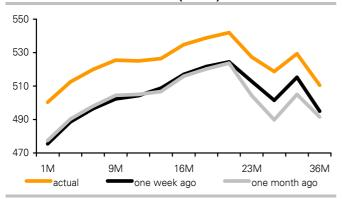
Source: LME; Bloomberg, Commerzbank Corporates & Markets

GRAPH 11: Forward curve wheat (CBOT)



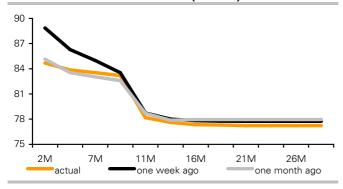
Source: CBOT; Bloomberg, Commerzbank Corporates & Markets

GRAPH 13: Forward curve corn (CBOT)



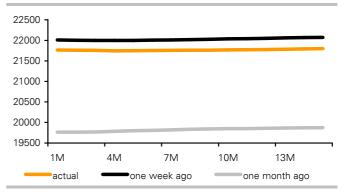
Source: CBOT; Bloomberg, Commerzbank Corporates & Markets

GRAPH 15: Forward curve cotton (NYBOT)



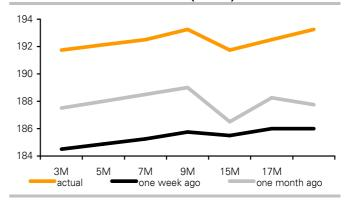
Source: NYBOT; Bloomberg, Commerzbank Corporates & Markets

GRAPH 10: Forward curve tin (LME)



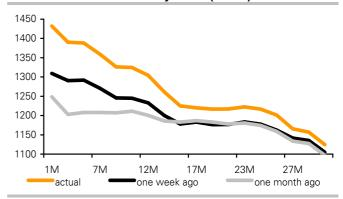
Source: LME; Bloomberg, Commerzbank Corporates & Markets

GRAPH 12: Forward curve wheat (MATIF)



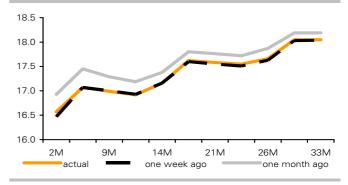
Source: MATIF; Bloomberg, Commerzbank Corporates & Markets

GRAPH 14: Forward curve soybeans (CBOT)



Source: CBOT; Bloomberg, Commerzbank Corporates & Markets

GRAPH 16: Forward curve sugar (NYBOT)



Source: NYBOT; Bloomberg, Commerzbank Corporates & Markets

4 27 August 2013

This document has been created and published by the Corporates & Markets division of Commerzbank AG, Frankfurt/Main or Commerzbank's branch offices mentioned in the document. Commerzbank Corporates & Markets is the investment banking division of Commerzbank, integrating research, debt, equities, interest rates and foreign exchange.

The author(s) of this report, certify that (a) the views expressed in this report accurately reflect their personal views; and (b) no part of their compensation was, is, or will be directly or indirectly related to the specific recommendation(s) or views expressed by them contained in this document. The analyst(s) named on this report are not registered / qualified as research analysts with FINRA and are not subject to NASD Rule 2711.

Disclaimer

This document is for information purposes only and does not take account of the specific circumstances of any recipient. The information contained herein does not constitute the provision of investment advice. It is not intended to be and should not be construed as a recommendation, offer or solicitation to acquire, or dispose of, any of the financial instruments mentioned in this document and will not form the basis or a part of any contract or commitment whatsoever.

The information in this document is based on data obtained from sources believed by Commerzbank to be reliable and in good faith, but no representations, guarantees or warranties are made by Commerzbank with regard to accuracy, completeness or suitability of the data. The opinions and estimates contained herein reflect the current judgement of the author(s) on the data of this document and are subject to change without notice. The opinions do not necessarily correspond to the opinions of Commerzbank. Commerzbank does not have an obligation to update, modify or amend this document or to otherwise notify a reader thereof in the event that any matter stated herein, or any opinion, projection, forecast or estimate set forth herein, changes or subsequently becomes inaccurate.

The past performance of financial instruments is not indicative of future results. No assurance can be given that any opinion described herein would yield favourable investment results. Any forecasts discussed in this document may not be achieved due to multiple risk factors including without limitation market volatility, sector volatility, corporate actions, the unavailability of complete and accurate information and/or the subsequent transpiration that underlying assumptions made by Commerzbank or by other sources relied upon in the document were inapposite.

Neither Commerzbank nor any of its respective directors, officers or employees accepts any responsibility or liability whatsoever for any expense, loss or damages arising out of or in any way connected with the use of all or any part of this document.

Commerzbank may provide hyperlinks to websites of entities mentioned in this document, however the inclusion of a link does not imply that Commerzbank endorses, recommends or approves any material on the linked page or accessible from it. Commerzbank does not accept responsibility whatsoever for any such material, nor for any consequences of its use.

This document is for the use of the addressees only and may not be reproduced, redistributed or passed on to any other person or published, in whole or in part, for any purpose, without the prior, written consent of Commerzbank. The manner of distributing this document may be restricted by law or regulation in certain countries, including the United States. Persons into whose possession this document may come are required to inform themselves about and to observe such restrictions. By accepting this document, a recipient hereof agrees to be bound by the foregoing limitations.

Additional notes to readers in the following countries:

Germany: Commerzbank AG is registered in the Commercial Register at Amtsgericht Frankfurt under the number HRB 32000. Commerzbank AG is supervised by the German regulator Bundesanstalt für Finanzdienstleistungsaufsicht (BaFin), Marie-Curie-Strasse 24-28, 60439 Frankfurt am Main, Germany.

United Kingdom: This document has been issued or approved for issue in the United Kingdom by Commerzbank AG London Branch. Commerzbank AG, London Branch is authorised by Bundesanstalt für Finanzdienstleistungsaufsicht (BaFin) and subject to limited regulation by the Financial Services Authority. Details on the extent of our regulation by the Financial Services Authority are available from us on request. This document is directed exclusively to eligible counterparties and professional clients. It is not directed to retail clients. No persons other than an eligible counterparty or a professional client should read or rely on any information in this document. Commerzbank AG, London Branch does not deal for or advise or otherwise offer any investment services to retail clients.

United States: This document has been approved for distribution in the US under applicable US law by Commerz Markets LLC ("Commerz Markets"), a wholly owned subsidiary of Commerzbank AG and a US registered broker-dealer. Any securities transaction by US persons must be effected with Commerz Markets. Under applicable US law; information regarding clients of Commerz Markets may be distributed to other companies within the Commerzbank group. This report is intended for distribution in the United States solely to "institutional investors" and "major U.S. institutional investors," as defined in Rule 15a-6 under the Securities Exchange Act of 1934. Commerz Markets is a member of FINRA and SIPC.

Canada: The information contained herein is not, and under no circumstances is to be construed as, a prospectus, an advertisement, a public offering, an offer to sell securities described herein, in Canada or any province or territory thereof. Any offer or sale of the securities described herein in Canada will be made only under an exemption from the requirements to file a prospectus with the relevant Canadian securities regulators and only by a dealer properly registered under applicable securities laws or, alternatively, pursuant to an exemption from the dealer registration requirement in the relevant province or territory of Canada in which such offer or sale is made. Under no circumstances is the information contained herein to be construed as investment advice in any province or territory of Canada and is not tailored to the needs of the recipient. In Canada, the information contained herein is intended solely for distribution to Permitted Clients (as such term is defined in National Instrument 31-103) with whom Commerz Markets LLC deals pursuant to the international dealer exemption. To the extent that the information contained herein references securities of an issuer incorporated, formed or created under the laws of Canada or a province or territory of Canada, any trades in such securities may not be conducted through Commerz Markets LLC. No securities commission or similar regulatory authority in Canada has reviewed or in any way passed upon these materials, the information contained herein or the merits of the securities described herein and any representation to the contrary is an offence.

European Economic Area: Where this document has been produced by a legal entity outside of the EEA, the document has been re-issued by Commerzbank AG, London Branch for distribution into the EEA.

Singapore: This document is furnished in Singapore by Commerzbank AG, Singapore branch. It may only be received in Singapore by an institutional investor as defined in section 4A of the Securities and Futures Act, Chapter 289 of Singapore ("SFA") pursuant to section 274 of the SFA.

Hong Kong: This document is furnished in Hong Kong by Commerzbank AG, Hong Kong Branch, and may only be received in Hong Kong by 'professional investors' within the meaning of Schedule 1 of the Securities and Futures Ordinance (Cap.571) of Hong Kong and any rules made there under.

Japan: Commerzbank AG, Tokyo Branch is responsible for the distribution of Research in Japan. Commerzbank AG, Tokyo Branch is regulated by the Japanese Financial Services Agency (FSA).

Australia: Commerzbank AG does not hold an Australian financial services licence. This document is being distributed in Australia to wholesale customers pursuant to an Australian financial services licence exemption for Commerzbank AG under Class Order 04/1313. Commerzbank AG is regulated by Bundesanstalt für Finanzdienstleistungsaufsicht (BaFin) under the laws of Germany which differ from Australian laws.

© Commerzbank AG 2013. All rights reserved. Version 9.14

Commerzbank Corporates & Markets							
London	New York	Singapore Branch	Hong Kong Branch				
Commerzbank AG London Branch	Commerzbank AG	Commerzbank AG	Commerzbank AG				
PO BOX 52715	2 World Financial Center,	71 Robinson Road, #12-01	29/F, Two IFC				
30 Gresham Street	31st floor	Singapore 068895	8 Finance Street				
London, EC2P 2XY	New York,		Central Hong Kong				
	NY 10281						
Tel: + 44 207 623 8000	Tel: + 1 212 703 4000	Tel: +65 63110000	Tel: +852 3988 0988				
	London Commerzbank AG London Branch PO BOX 52715 30 Gresham Street London, EC2P 2XY	London Commerzbank AG London Branch PO BOX 52715 30 Gresham Street London, EC2P 2XY New York Commerzbank AG 2 World Financial Center, 31st floor New York, NY 10281	London New York Singapore Branch Commerzbank AG London Branch PO BOX 52715 2 World Financial Center, 31st floor Singapore 068895 London, EC2P 2XY New York, NY 10281				

27 August 2013 5